

	Plant Capacity SPECIFICATIONS	<i>UNIT</i> m³/h	80
Weighing Bin Capacity	Cement Weighing Capacity	kg	1500
	Water Weighing Capacity	2" flowmeter cont	
	Additive Weighing Capacity	1" flowmeter cont	
Aggregate Bin	Aggregate Compartments	Pieces	4
	Bin Capacity	m³	10
	Aggregate Weighing Capacity	kg	3000
Transfer Belts	Width	mm	800
	Length	mm	10000
	Motor Power	kW	15
Cement Discharging Screw Conveyor	Diameter	Ø	273
	Length	mm	4000
	Motor Power	kW	7,5
Air Compressor	Pressure	bar	6-8
	Air Tank	Litre	600
	Store House	Litre	1657
	Motor Power	kW	7,5
Weight		Ton	9
Total Power		kW	45
Transport Type	3 Container		

additive pump is available.

trolled SİDE STATIONARY 80 M3 DRY TYPE

CONCRETE BATCHING PLANT (SIDE) CEMENT DISCHARGING SCREW CONVEYOR CEMENT WEIGHING BIN TRANSFER CONVEYOR POURING CHUTE . AGGREGATE BIN COVER AGGREGATE BIN POURING CHUTE AGGREGATE WEIGHING BIN AGGREGATE WEIGHING BELT WATER BIN 2" FLOWMETER CONTROLLED ADDITIVE PUME

OUR WEIGHING LAYER QUALITY







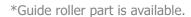














*SNL bearing type is used.

*The transfer conveyor has an upper cover available.

AGGREGATE BUNKER QUALITY





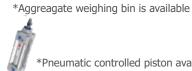
*Aggregate bin covers are available.







*Aggregate pouring chute is available.



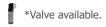
*Pneumatic controlled piston available.








*Vibromotor is available.













*Aggreagate weighing belt is available



*Drum coating is available.



*7.5 kW, 88 rpm KR 672 locked reducer used.



*Rope switch is used.





*Guide roller part is available. *SNL bearing type is used.

POURING CHUTE




*Since the pouring chute is bolted, it is easy to maintain.

OUR PLANT EQUIPMENT



*Dalgakıran kompresör mevcuttur.


CABIN AND AUTOMATION



*Dimension(mm):1500x2000x2200 *PVC System (Insulating Glass) Insulation, Walls polystyrene foam, ceiling glass wool



- *Siemens/ABB Switching material *Omron/PLC
- *Laptop
- *Manual Control (Mimic)
- *Air conditioner: Available (9000 btu)



- *Fully automatic operating system *Weighing indicator very useful and easy interface
- *Software (Cabiness)
- *Preparation and printing of requested

SETTLEMENT PLAN

TRANSPORT PLAN

